

## FINANCIAL RESULTS BRIEFING FOR THE FY2017

## Infocom Corporation

2018.04.27

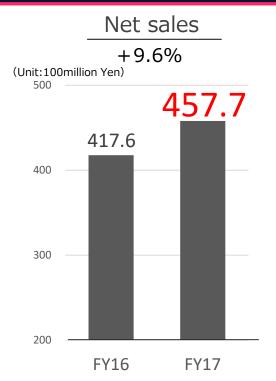
## Contents

<b>01</b>	
U1	FY2017 Results
02	
	FY2018 Forecast
03	
	Initiatives for FY2018

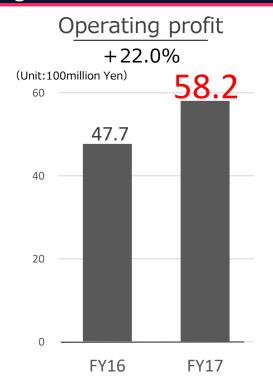
Contents

FY2017 Results

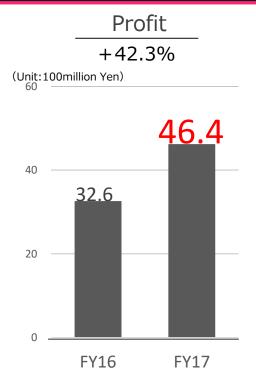
## Consolidated Financial Highlights



✓ Attributed record-breaking net sales to the recovery of priority growth drivers; health IT business, and growth of the e-book business.



✓ Record-breaking profits posted by increasing the sales



 Recorded gains on disposal data center as extraordinary profits.

## Consolidated management performance

	FY16	FY17	YoY		(Unit : 100
Net sales	417.6	457.7	+40.1	+9.6%	million yen)
Operating profit	47.7	58.2	+10.5	+22.0%	
(Operating margin)	(11.4)	(12.7)			
EBITDA	58.4	69.9	+11.5	+19.3%	
Ordinary profit	48.5	59.8	+11.3	+23.2%	
Net income attributable to					
owners of parent	32.6	46.4	+13.8	+42.3%	
Earnings per share (Yen)	119.28	169.70	+50.42	+42.3%	
ROE (%)	14.6%	17.9%	+3.	.3	

## **Business Solution Group**

## Digital Entertainment Group



Health IT

# Package services for medical institutions

- Hospitals
- Pharmaceutical companies
- Nursing-care companies
- Health industry



**Business Software** 

# ERP • RPA Business package cloud services

- Companies
- Government offices
- Local governments



**Enterprise Service Management** 

## System integration for major companies

- Textile manufacturer
- Trading companies
- Pharmaceutical wholesalers
- Cell-phone companies

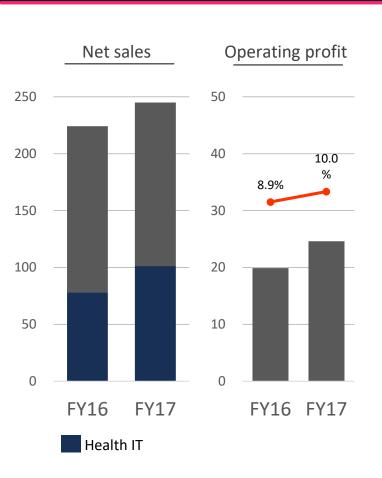


**Digital Entertainment** 

#### E-comic E-commerce

General consumers

## **Business Solution Results (Consolidated)**



			( Unit : 100 million yen			
	FY16	FY17	Yo	PΥ		
Net sales	224.1	244.9	+20.8	+9.3%		
Health IT	78.1	101.2	+23.1	+29.6%		
Operating profit	19.9	24.6	+4.7	+23.6%		
(Operating margin)	(8.9%)	(10.0%)				

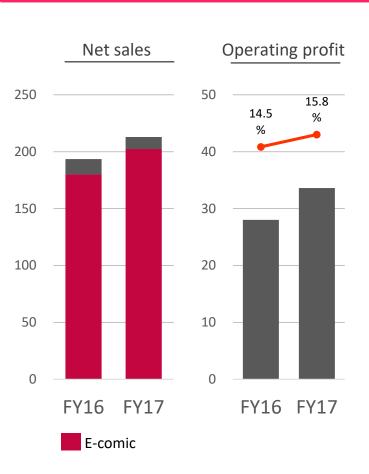
## Net sales

Favorable performance by the Health IT business including big SI projects for the pharmaceutical industries generate earnings growth.

## Operating profit

Growth profits led by the favorable performance of products in the Health IT business for hospitals.

## Digital Entertainment Results (Consolidated)



(Unit:	100	mii	lion)

	FY16	FY17	Yo	ρΥ
Net sales	193.5	212.8	+19.3	+10.0%
E-book	180.0	202.3	+22.3	+12.4%
Operating profit	28.0	33.6	+5.6	+20.0%
(Operating margin)	(14.5%)	(15.8%)		

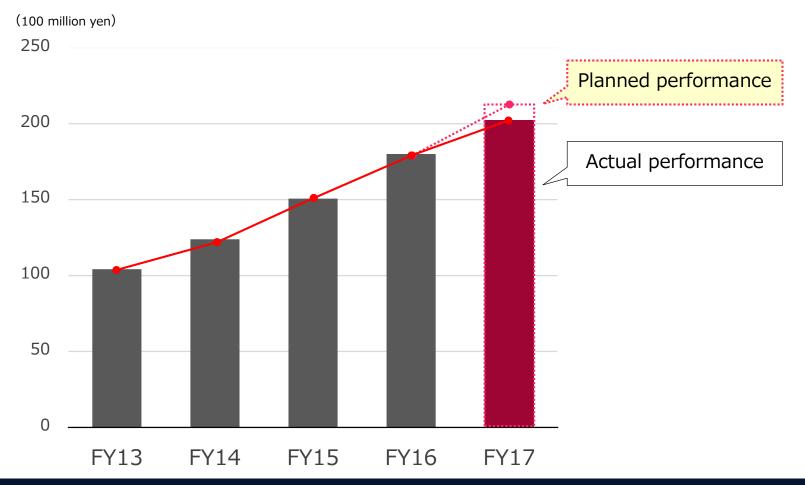
## Net sales

Although the e-comics distribution business faced depression due to the pirated manga websites in 2Q, record-breaking net sales were posted due to such measures as initial exclusive distribution campaign.

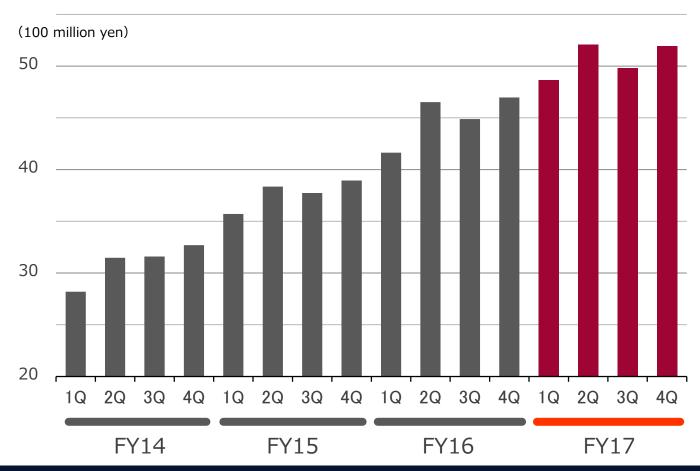
## Operating income

Earnings growth posted, led by the sales growth of the e-comics business and improving operational efficiency.

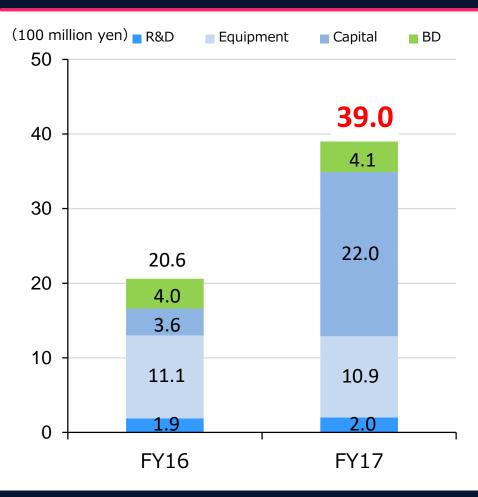
## E-comic Distribution Performance (Year by Year)



## E-book Distribution Performance (Quarterly)



## **Investment Record**



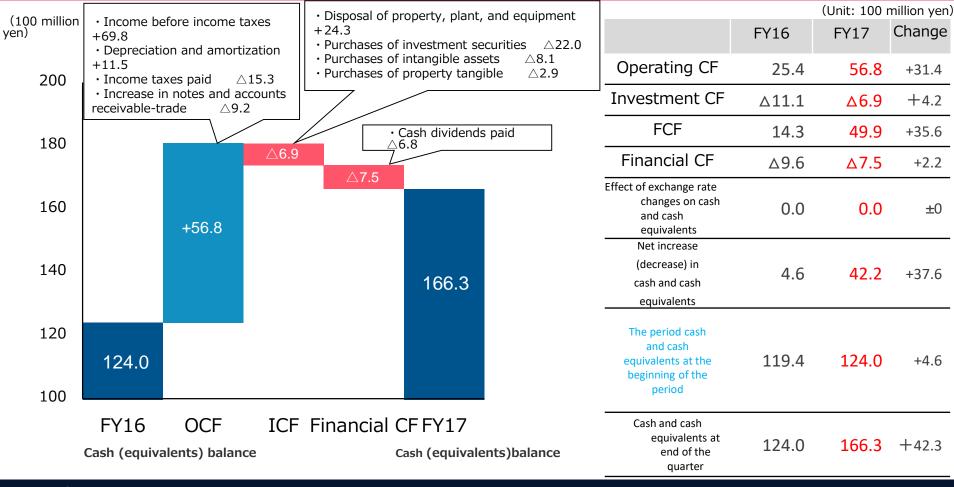
	Major Investments	(100 ion yen)
BD	Start-up business planning, exploration, demonstration tests	4.1
Capital	E-book company (Papyless)	22.0
	E-comic distribution services	
	Hospital system	
Equipment	System for Community-based integrated care area	10.9
Ечанриненс	System for the pharmaceutical company	10.9
	GRANDIT	
	Others	
R&D	AI, New technology development on a company-wide basis	2.0
	Others	

## Consolidated Balance Sheet

(Unit: 100 million yen, %)

	FY16		F	Y17		
	Amount	Ratio	Amount	Ratio	Change	Major factors for changes
Current assets	237.3	72.7	282.8	73.3	+45.5	Cash and deposits +42.2     Notes and accounts receivable-trade +9.2
Fixed assets	88.8	27.3	102.9	26.7	+14.0	• Property, plant and equipment △15.7 • Investment securities +30.8
Total assets	326.2	100.0	385.7	100.0	+59.5	
Current liabilities Non-current	86.3	26.5	96.7	25.1	+10.4	Accounts payable     Income taxes payable +10.9
liabilities	3.1	1.0	5.4	1.4	+2.3	
Total liabilities	89.5	27.5	102.1	26.5	+12.6	
Total net assets	236.6	72.5	283.6	73.5	+47.0	• Retained earnings +39.4
Total liabilities and net	226.2		205.7			
assets	326.2	100.0	385.7	100.0	+59.5	
Equity ratio	72.2%		73.2%			

## Consolidated Cash Flow



Content

02 —

Forecast for FY2018

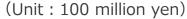
## Consolidated Management Benchmark

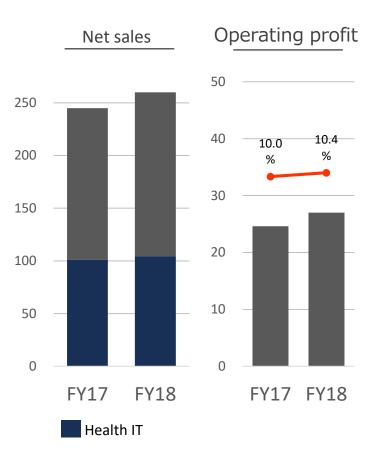
(Unit: 100 million yen, %)

	FY17 Actual performance			FY18 Forecast				
	1H	2H	Full year	1H	2H	Full Year	Change (Full year)	%change (Full year)
Net sales	212.0	245.7	457.7	230.0	270.0	500.0	+42.3	+9.2%
Operating profit	23.6	34.6	58.2	26.0	39.0	65.0	+6.7	+11.5%
(Operating margin)	(11.1)	(14.1)	(12.7)	(11.3)	(14.4)	(13.0)		
EBITDA	29.3	40.6	69.9	32.0	45.0	77.0	+7.1	+10.2%
Ordinary profit	26.3	33.5	59.8	26.5	39.0	65.5	+5.7	+9.5%
Profit Attributable to owners of parent	25.7	20.7	* 46.4	18.0	27.0	45.0	Δ1.4	Δ3.0%
Earnings per share(yen)			169.7			164.5	Δ5.2	Δ3.1%
ROE (%)			17.9%			15.0%	Δ2.9	

<sup>\* \*</sup>Recorded gain on disposal data center as extraordinary profits (FY17)

## Forecast for Business Solution Segment





				,
	FY17 (Result)	FY18 (Forecast)	Y	oY
Net sales	244.9	260.0	+15.1	+6.2%
Health IT	101.2	104.5	+3.3	+3.3%
Operating profit	24.6	27.0	+2.4	+9.8%
(Operating margin)	(10.0%)	(10.4%)		

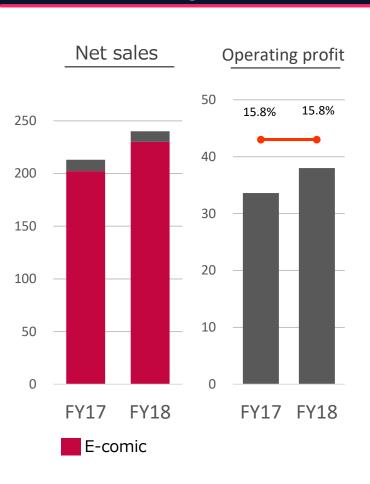
## Net sales

Expect revenue growth by favorable growing Health IT, while SI projects for pharmaceutical companies register a decline.

## Operating income

Expect earnings growth, as Health IT growth offset BD investment cost

## Forecast for Digital Entertainment segment



			(Unit: 100	million yen)
	FY17 (result)	FY18 (Forecast )	YoY	
Net sales	212.8	240.0	+27.2	+12.8%
E-comic	202.3	230.0	+27.7	+13.7%
Operating profit	33.6	38.0	+4.4	+13.1%
(Operating margin)	(15.8%)	(15.8%)		

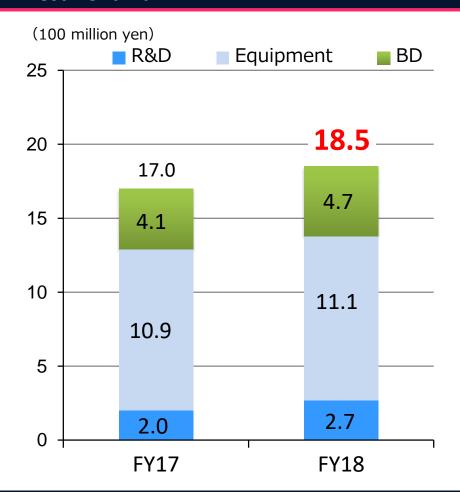
### Net sales

Expect YoY 13% revenue increase; the E-comics industry still faces pirated manga website risks; aim to get high growth rate again in the second half of the FY18

## Operating income

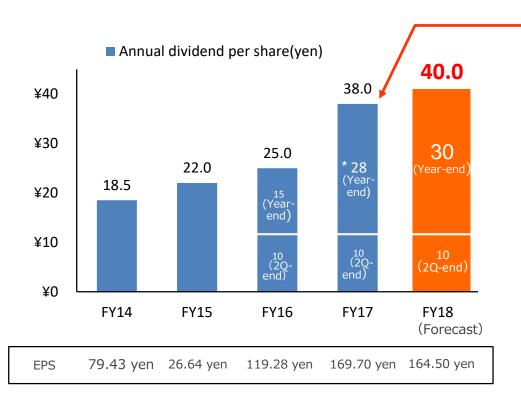
Expect record-breaking operating income by increasing sales of e-comic, improving data analysis and IT investments.

## **Investment Plan**



	Major Investments (100	million yen)
R&D	Start-up business planning, exploration, demonstration tests	4.7
	E-comics	
	Hospital system	
Equipment	Systems for regional comprehensive care	]
Equipment	System for the pharmaceutical company	
	GRANDIT	
	Others	
	AI, New technology development on a company-wide basis	
BD	Community-based integrated care area	2.7
	Others	

## Returning to shareholders



\*Breakdown of 28 yen (Ordinary dividend 26 yen, memorial dividend 2 yen)

## Dividend

In fiscal 2017, in addition to an interim dividend of 10 yen, we will pay a year-end dividend of 30 yen and plan a total dividend of 40 yen (payout ratio 24.3%)

## ◆ Shareholders benefit

Implemented for shareholders holding one or more units stated in the register of shareholders as of September 30, 2018

## Contents

03 —

## Initiatives for FY2018

- **E-comics**
- Health IT
- Others

#### Initiatives for FY2018 E-comics

Aim for more growth than market's growth as a front-runner

## 1.Expand collaborative projects with publishers

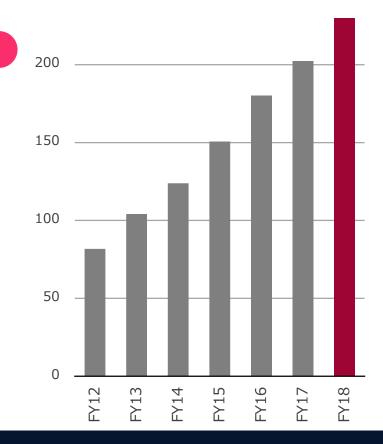
Expansion of Initial exclusive distribution

### 2. Strengthen data analysis

Strengthen big data analysis using AI

## 3. Expansion of business scale

- Overseas expansion
- M&As and alliance with another company in the same market



## Expand collaborative projects with publishers

**Initial exclusive distribution** 

Superior content by publishers X Marketing power by Amtus

300 contents

2016 2017 2018

13

contents

Started Initial exclusive distribution

An

"Toumei na Yurikago" became a big hit Distributed exclusive contents from 38 publishers.
An effective solution for pirated manga websites

as well.

Shuei-sha (one of the major publishers in Japan) released "Grand-Jump Meccha" as the first collaborative project with a e-bookstore



Increase contents by major publishers

Collaborative projects with publishers













## **Utilization of Al**

2017 Since 2018 **Automation** Improve data **Started big data analysis** tagging analysis skill Infrastructure development Detect themes and keywords Analysis of non-numeric data/ deal with bloated data from read contents by using Al Analysis and consideration of Big data analysis (buying history, action history) prediction method using machine learning **Increasing personalized area Processing speed improvement** Raise business efficiency (recommendation, web design) Increase sales **Using for marketing Understanding hot-selling contents** (Improving web design)

## Expansion of business scale

## Alliance and collaboration with other e-book stores

## Established "Japan E-Bookstore Association"

Counterplot for pirated manga websites
Educational campaign for readers to buy qualified
contents

Form an association and encourage sound development of e-book market



## Overseas expansion

# Business expansion in Asia and North America

Started agent business for Taiwan, Korea, and North America

Our own contents distribution service is under consideration

## Capital and business tie-up

Share the acquisition of Papyless Co., Ltd.

by discussing the specifics of the collaboration

### Initiatives for FY2018 E-comics and Health IT

- 1. Accelerate creating services in community-based integrated care
- Drive forward digitalizing nursing care (nursing care whole IT!) and relative service

2. Promotion for new services for hospitals and pharmaceutical companies

Help a "working-style reform" for healthcare workers

## Accelerate creating services in the regional comprehensive care

## Nursing care whole IT!



## Started selling in 2017

#### Expand sales in 2018

- Monitoring support service using IoT "Mima-more™"
- Nursing care digital record system "Daily"

## Start selling in 2018



Recruiting information search service for nursing care personnel "Care-Style"

Starting demonstration in May

### Start selling from 2018

Nursing care facility search service "Care-ring"



Opening B version Proceeding making studies since 2018

New Service related to dementia care

New services for seniors

#### FY2017~FY2019

## Promote new services for client hospitals and pharmaceutical companies

Applying a working management system in medical institutions and nursing care institutions

Strengthening of functions of products for pharmaceutical companies Upgraded products for radiology departments

Working management system

## **CWS**

2016: Started the system for clinical nurses 2017: Expanded for hospital staff members

2018: Planning to apply to nursing care staff members

**Synchronize** with IC cards



**Synchronize** with managing personnel system/salaries



Supporting solutions for medical representatives



#### Advance1

- Client management
- Activity management Add dashboard, etc.

#### Advance2

- More elaborate activity management
- ✓ Recommendation
- **Promotion plans**

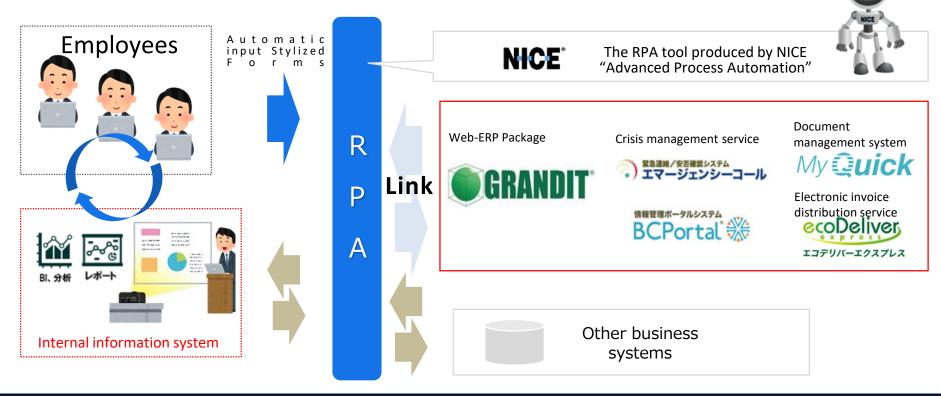
Radiotherapy system iRad®-RT



Help sharing information among medical staff members and support "Team medical care"

## Others: Work Style Reform using RPA

- Providing "Digital Labor Solution" combination with our services
- Planning to apply for healthcare jobs



## Infocom Corporation

Corporate Communications Office

TEL: 03-6866-3160 Email: pr@infocom.co.jp



This document is provided for the purpose of providing information about the Company and its performance, not for the solicitation of investments in securities issued by the Company. In addition, there may be some management indicators, amount changes, or percentage changes that differ from the figures stated in this document because the figures in this document are shown in units of 100 million yen. This document is created on the basis of data that was current as of March 31, 2018, except for some data.

The names of the companies, services ,and products stated in this document are trademarks or registered trademarks of the respective companies.

The opinions and forecasts included in this document are judgments of the Company as of the date of preparation, and the Company does not guarantee the accuracy or completeness of the information, which might change as new data becomes available.